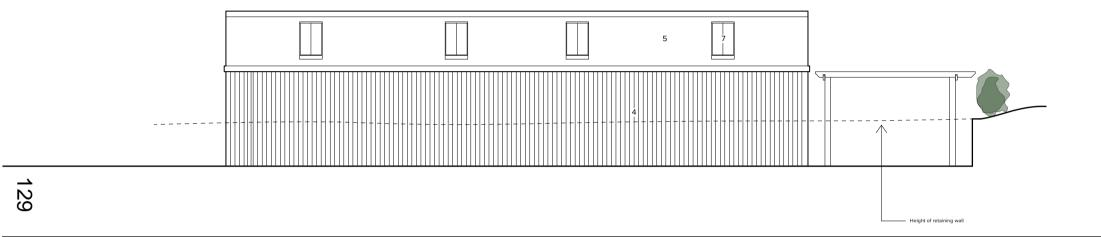
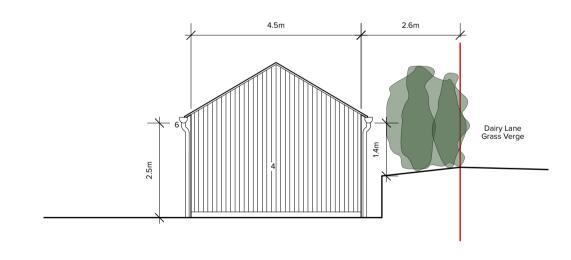
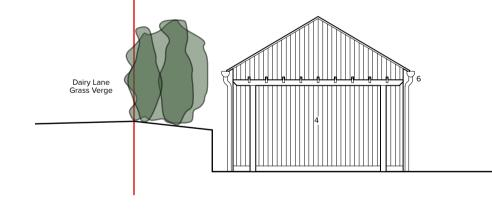


East Elevation



West Elevation





North Elevation

PETER WILLIAMS STUDIO

76 Hardpenden Road London SE27 0AF T +44 7866 553127

E post@pwstudio.co W www.pwstudio.co

		-
		-
Revision Date	Note	Cł

South Elevation

Notes

Project Project number THIS DRAWING IS FOR REFERENCE ONLY AND PROVIDES APPROXIMATE DIMENSIONAL INFORMATION SUPPLIED BY THE CLIENT. DO NOT DIMENSHON FROM THIS DRAWING. ALL DIMENSION MUST BE CROSS CHECKED WITH DIMENSIONS ON-SITE. Brick Barns Client 0 1 2 3 4 5 m John Bateman & Bridget Bateman-Seager Peter Williams Studio Ltd.

Brick Clay tile Metal framed windows Black stained timber cladding Black slate roofing Galvanized steel rainwater goods 600 x 1200mm Conservation rooflight

Boundary Line

110

Drawing name

Outbuilding 2 Elevations

Date Scale / Format Drawn / Checked CAD Referance

04/01/2022 1:100 / A3 PW 220104_110_Brick Barn (PL).vwx Drawing number

X32

Issue PL

For Planning

This page is intentionally left blank